AMERICAN LEATHER PRODUCT CATALOG

COMFORT AIR™



CIRRUS







CIRRUS

Standard Features:

Patented weight balanced mechanism Monofilament elastic webbing suspension

Premium high-density, high-resiliency molded

foam seat cushion

Down encased cushioning

Channeled back and seat cushion

Semi-attached back cushion

Tight seat cushion

Single-needle top-stitch

Manual articulating headrest

Lifetime warranty on frame and suspension

Quick-ship delivery

Ten year warranty on mechanism

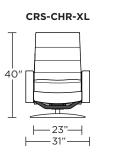
Options:

Disc base available in Natural Walnut or Brushed Metal

Four star base available in Antique Brass, Burnished Bronze, Natural Walnut or Polished Nickel

as the colors shown may vary due to the printing process.

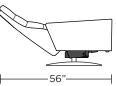
Wall Clearance: ST - 14", LG - 16", XL - 18"

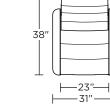






CRS-CHR-XL





38'

CRS-CHR-LG

CRS-CHR-LG

-23"—

- 31" -

CRS-CHR-LG



CRS-CHR-LG

Overall

Depth

38"

Overall

Height

38"

Arm

22"

Seat

⊢ Depth –

21"

Seat

· -





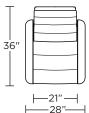
15

CRS-OTO-ST

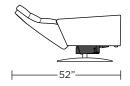
CRS-OTO-ST



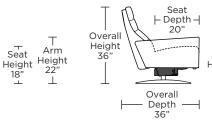
CRS-CHR-ST



CRS-CHR-ST



CRS-CHR-ST



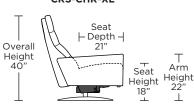


Scale: 1/4 inch = 1 foot All dimensions are approximate and subject to change. Specify components from the sitting position.

V.07.15.20

Please use actual leather, fabric, Crypton[®], Sunbrella[®] and Ultrasuede[®] swatches when specifying furniture

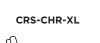
Seat - Depth -

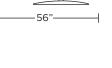


Overall

Depth

. 39"





CLOUD







CLD-CHR-XL CLD-CHR-LG CLD-CHR-ST 40' 38' 36" Tight back and seat cushion -23"— -23"— <u>⊢21"</u> – Lifetime warranty on frame and suspension -31"--31"-—28"-CLD-CHR-XL **CLD-CHR-LG CLD-CHR-ST** 39' 38 36' -23"-----31" — - 31" --28"-CLD-CHR-XL **CLD-CHR-LG CLD-CHR-ST** ·56" 54" ·52" CLD-CHR-XL **CLD-CHR-LG CLD-CHR-ST** Seat Seat Seat – Depth – ⊢ Depth – - Depth -20" 21" 21' Overall Overall Overall Height Height т Height -Seat __ Seat ___ Seat Arm 38" Arm 4Ō" 36' Height Height Height Height Height 21" 21" 18" 18" 17" 1 _ Overall

Scale: 1/4 inch = 1 foot All dimensions are approximate and subject to change. Specify components from the sitting position. V.07.15.20

Standard Features:

Patented weight balanced mechanism Monofilament elastic webbing suspension Premium high-density, high-resiliency molded foam seat cushion

Single-needle top-stitch

Manual articulating headrest

Quick-ship delivery

Ten year warranty on mechanism

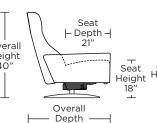
Options:

Disc base available in Natural Walnut or **Brushed Metal**

Four star base available in Antique Brass, Burnished Bronze. Natural Walnut or Polished Nickel

Please use actual leather, fabric, Crypton[®], Sunbrella[®] and Ultrasuede[®] swatches when specifying furniture as the colors shown may vary due to the printing process.

Wall Clearance: ST - 14", LG - 16", XL - 18"



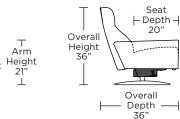
39"



CLOUD

CLD-OTO-ST

<u>⊢19"</u> –



Depth -

38"

Т

Arm

Height 21"

1



СОМО







Standard Features: Patented weight balanced mechanism CMO-CHR-XL CMO-CHR-LG CMO-CHR-ST CMO-OTO-ST Monofilament elastic webbing suspension Premium high-density, high-resiliency molded 15 foam seat cushion encased in down 40' 38" 36 Down encased cushioning <u>−22"</u> Buttonless tufted back and seat cushion Semi-attached back cushion CMO-OTO-ST -25"— -25"-- -23"— Tight seat cushion -34"— -34"— -32"-Single-needle top-stitch with thick thread 20 Manual articulating headrest CMO-CHR-XL CMO-CHR-LG CMO-CHR-ST Lifetime warranty on frame and suspension Quick-ship delivery Ten year warranty on mechanism 39 38" 36" CMO-OTM-ST **Options:** Disc base available in Natural Walnut or <u>23"</u> Brushed Metal -34"--34"--32"-Four star base available in Antique Brass, <u>−22"</u> Burnished Bronze, Natural Walnut or CMO-CHR-XL CMO-CHR-LG CMO-CHR-ST CMO-OTM-ST Polished Nickel 20 Please use actual leather, fabric, Crypton[®], Sunbrella[®] and Ultrasuede[®] swatches when specifying furniture -56" -54" -52" as the colors shown may vary due to the printing process. Note: Patterned fabrics not suggested for this style. CMO-CHR-XL CMO-CHR-LG CMO-CHR-ST Seat Seat Seat ⊢ Depth ⊣ Wall Clearance: ST - 14", LG - 16", XL - 18" ⊢ Depth – ⊢ Depth ⊣ 21" 20" 21" Overall Overall Overall Height Т Height Height 40" Arm Arm Arm 38" Seat Seat 36" Seat Height 23" Height Height Height Height 18" Height 17" 23" 18" 1 1 1 1 Overall Overall Overall Depth Depth — Depth -39" 38" 36" Scale: 1/4 inch = 1 foot V.05.06.20 All dimensions are approximate and subject to change. Specify components from the sitting position.

сомо

CUMULUS







Standard Features:

Patented weight balanced mechanism Monofilament elastic webbing suspension Premium high-density, high-resiliency molded foam seat cushion encased in down Down encased cushioning

- Semi-attached back cushion
- Tight seat cushion
- Single-needle top-stitch with thick thread
- Manual articulating headrest
- Lifetime warranty on frame and suspension
- Quick-ship delivery
- Ten year warranty on mechanism

Options:

Disc base available in Natural Walnut or **Brushed Metal**

Four star base available in Antique Brass, Burnished Bronze, Natural Walnut or Polished Nickel

Please use actual leather, fabric, Crypton®, Sunbrella® and Ultrasuede[®] swatches when specifying furniture as the colors shown may vary due to the printing process.

Wall Clearance: ST - 14", LG - 16", XL - 18"



-23"—

-31"—

CUU-CHR-XL

—23"—| —31"——

CUU-CHR-XL

-56"

Depth —

39"

40"

39'

Overall

Height

40"



38'

38'

CUU-CHR-ST

-21" —

-28"—

CUU-OTO-ST

CUMULUS

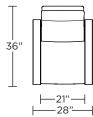


CUU-OTO-ST

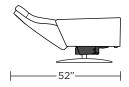




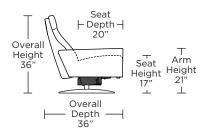
36'



CUU-CHR-ST



CUU-CHR-ST



Scale: 1/4 inch = 1 foot All dimensions are approximate and subject to change.

V.07.15.20

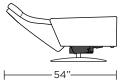
—23"—| —31" ——|

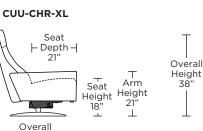
CUU-CHR-LG

-23"—

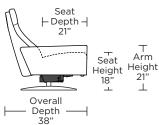
-31"—

CUU-CHR-LG





CUU-CHR-LG



Т

Arm

21"

 \bot



Specify components from the sitting position.

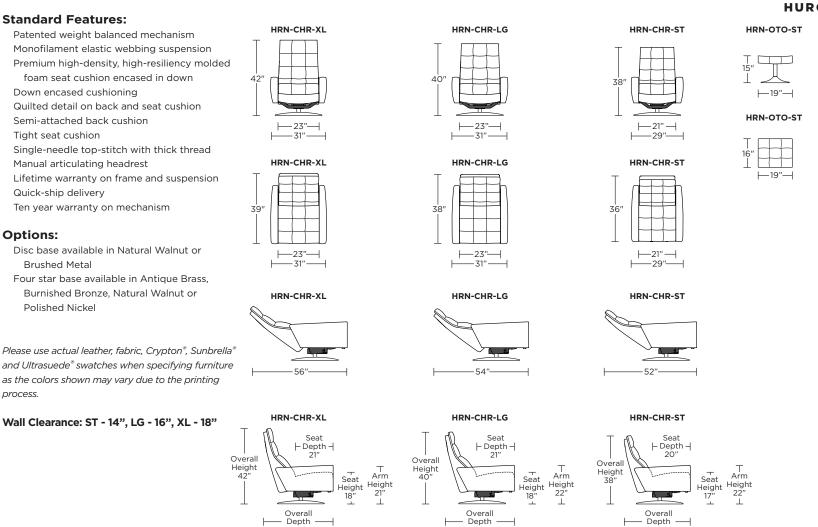
HURON







HURON



38'

39"

Scale: 1/4 inch = 1 foot All dimensions are approximate and subject to change. Specify components from the sitting position.

36"

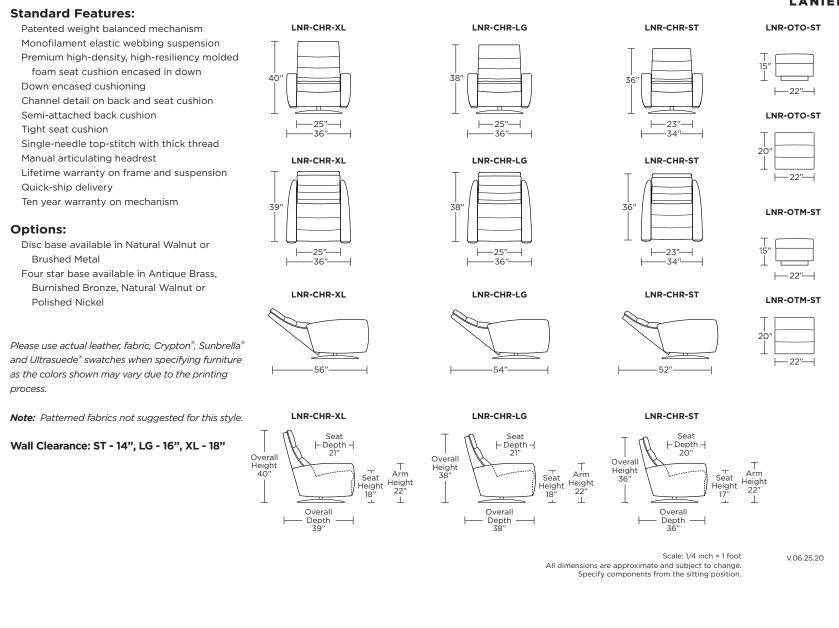
V.05.04.20

LANIER









LANIER

NIMBUS







NIMBUS

Standard Features:

Patented weight balanced mechanism Monofilament elastic webbing suspension Premium high-density, high-resiliency molded

foam seat cushion encased in down

Down encased cushioning

Semi-attached back cushion

Tight seat cushion

Single-needle top-stitch with thick thread

Manual articulating headrest

Lifetime warranty on frame and suspension

Quick-ship delivery

Ten year warranty on mechanism

Options:

Disc base available in Natural Walnut or **Brushed Metal**

Four star base available in Antique Brass, Burnished Bronze, Natural Walnut or Polished Nickel

Please use actual leather, fabric, Crypton[®], Sunbrella[®] and Ultrasuede[®] swatches when specifying furniture as the colors shown may vary due to the printing process.

Wall Clearance: ST - 14", LG - 16", XL - 18"

NBS-CHR-XL

40"

39'



NBS-CHR-ST





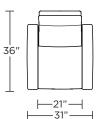
<u>−19"</u>

NBS-OTO-ST



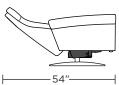
NBS-CHR-ST

36'

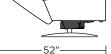


-21" —

-31" -







NBS-CHR-XL

56"

—23"——

-33"-

NBS-CHR-XL



NBS-CHR-LG

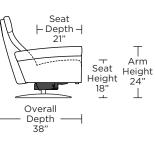
Overall

Height

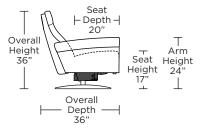
38"

Arm

24"



NBS-CHR-ST



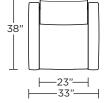
Scale: 1/4 inch = 1 foot All dimensions are approximate and subject to change. Specify components from the sitting position.



-23"— -33"— NBS-CHR-XL



38"



NBS-CHR-LG



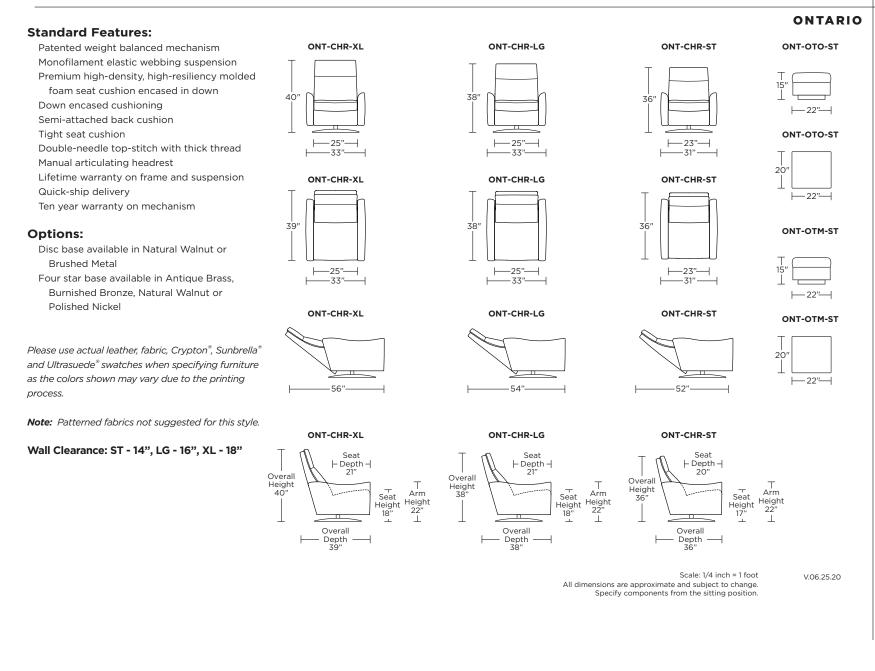
NBS-CHR-ST

ONTARIO









PILEUS







Standard Features:

Patented weight balanced mechanism Monofilament elastic webbing suspension Premium high-density, high-resiliency molded foam seat cushion encased in down

Down encased cushioning

Buttonless tufted back and seat cushion

Semi-attached back cushion

Tight seat cushion

Single-needle top-stitch with thick thread

Manual articulating headrest

Lifetime warranty on frame and suspension

Quick-ship delivery

Ten year warranty on mechanism

Options:

Disc base available in Natural Walnut or **Brushed Metal**

Four star base available in Antique Brass, Burnished Bronze. Natural Walnut or Polished Nickel

Please use actual leather, fabric, Crypton[®], Sunbrella[®] and Ultrasuede[®] swatches when specifying furniture as the colors shown may vary due to the printing process.

Note: Patterned fabrics not suggested for this style.

Wall Clearance: ST - 14", LG - 16", XL - 18"

PLS-CHR-XL

40"

PLS-CHR-LG

-23"-

-36'

PLS-CHR-LG

-23"-

-36'

PLS-CHR-LG

38"

38'

Overall

Height

38"

PLS-CHR-ST

-21" —

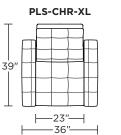
PLS-OTO-ST

PILEUS



PLS-OTO-ST

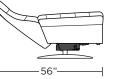




-23"-

-36"

PLS-CHR-XL



PLS-CHR-XL

Overall

39"

Depth -

Overall

Height 40"

Seat

⊢ Depth –

21"

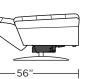
-Seat

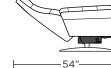
Height 18"

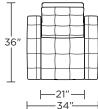
Arm

Height 22"

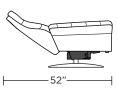
 \bot







PLS-CHR-ST



PLS-CHR-LG Seat

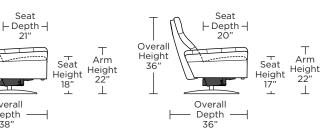
21"

Overall

38"

Depth —





Scale: 1/4 inch = 1 foot All dimensions are approximate and subject to change. Specify components from the sitting position.

V.07.15.20



36

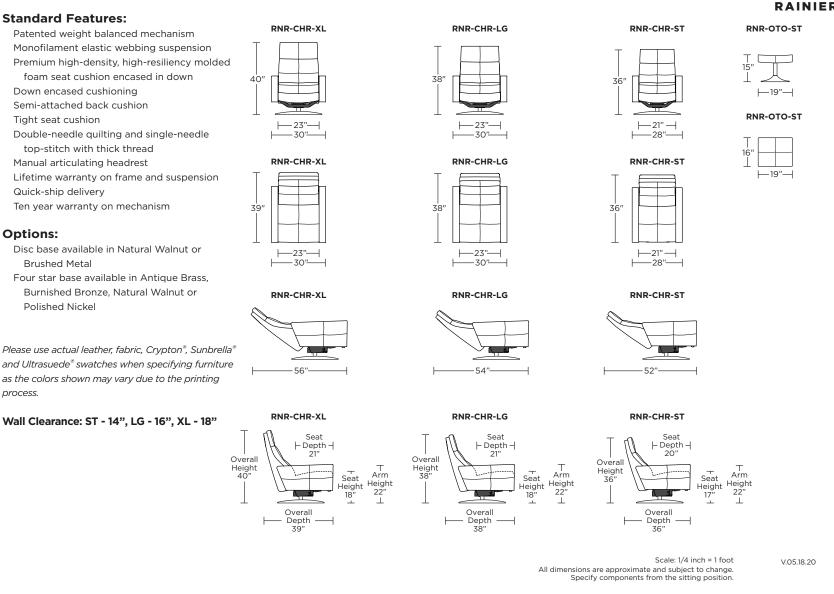
RAINIER







RAINIER



STRATUS







Standard Features:

Patented weight balanced mechanism Monofilament elastic webbing suspension

Premium high-density, high-resiliency molded

foam seat cushion

Tight back and seat cushion

Single-needle top-stitch with thick thread

Manual articulating headrest

Lifetime warranty on frame and suspension

Quick-ship delivery

Ten year warranty on mechanism

Options:

Disc base available in Natural Walnut or **Brushed Metal**

Four star base available in Antique Brass, Burnished Bronze, Natural Walnut or Polished Nickel

Please use actual leather, fabric, Crypton[®], Sunbrella[®] and Ultrasuede[®] swatches when specifying furniture as the colors shown may vary due to the printing process.

Wall Clearance: ST - 14", LG - 16", XL - 18"

STS-CHR-XL 42 -23"—





STS-CHR-XL

STS-CHR-XL

Overall

Height

42"





STS-CHR-LG

-23"-

-30"_

STS-CHR-LG

—23"—

40

38'





38"



<u>⊢21"</u> – —28"— -19"—

STS-OTO-ST

STS-OTO-ST

STRATUS

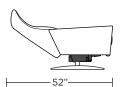


STS-CHR-ST



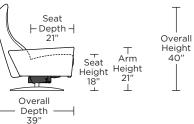
-28"-

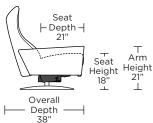
STS-CHR-ST



STS-CHR-ST

36"





Seat - Depth -20" T Arm Seat Height Height 17" 21" \bot 1 Overall Depth —

Scale: 1/4 inch = 1 foot All dimensions are approximate and subject to change. Specify components from the sitting position.

Overall

Height

38'

т

V.07.15.20