AMERICAN LEATHER PRODUCT CATALOG

ALL DAY SLEEPER



ALL DAY SLEEPER

ARTHUR







AMERICAN LEATHER® ALL DAY SLEEPER

66'

STORAGE CHAISE:

Standard Features:

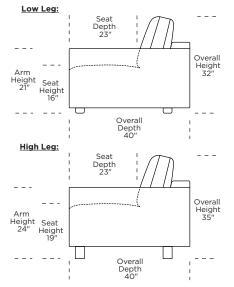
- Advanced unidirectional suspension system Premium high-density, high-resiliency foam seat cushions
- Loose back cushions
- Semi-attached seat cushions
- Single-needle top-stitch
- Lifetime warranty on frame and suspension
- 5 year foam and cover warranty
- 3 vear mechanism warranty
- Quick-ship delivery

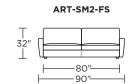
Options:

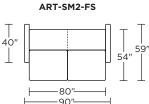
- Premium high-density, high-resiliency foam bench seat cushion
- Premium high-density, high-resiliency foam bench seat cushion with memory foam encased in down
- Premium high-density, high-resiliency foam seat cushions with memory foam encased in down
- Loose down-filled back cushions
- Low leg available with black plastic leg High leg available with wood leg in Acorn,

Espresso and Walnut finish

Please use actual leather, fabric, Crypton®, Sunbrella® and Ultrasuede[®] swatches when specifying furniture as the colors shown may vary due to the printing process.

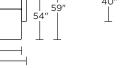


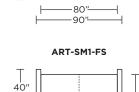




ART-SL2-FS

40"

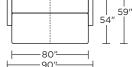




32"

40"

ART-SM1-FS



ART-SL1-FS

66' <u>40"</u> <u>45"</u>

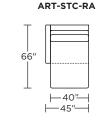
ART-SCH-LA

<u>40"</u>

-45"-

ART-STC-LA

66"

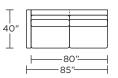




ART-SR2-FS

80"

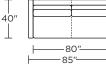
-85"-





80"

-85"-



V.06.22.21

Note: Dotted line indicates seam on leather. Ultrasuede[®] and up the roll fabrics. Seams are eliminated with railroaded fabrics.

Scale: 1/4 inch = 1 foot All dimensions are approximate and subject to change. Specify components from the sitting position.

ARTHUR

ART-SCH-RA

<u></u> −40"<u></u>

-45"-

ALL DAY SLEEPER

WADE







AMERICAN LEATHER[®] ALL DAY SLEEPER

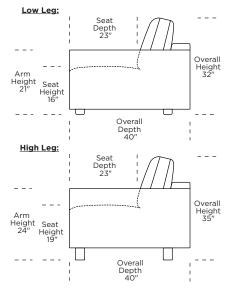
Standard Features:

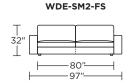
- Advanced unidirectional suspension system Premium high-density, high-resiliency foam
- seat cushions
- Loose back cushions
- Semi-attached seat cushions
- Single-needle top-stitch
- Lifetime warranty on frame and suspension
- 5 year foam and cover warranty
- 3 year mechanism warranty
- Quick-ship delivery

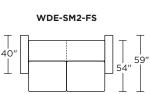
Options:

- Premium high-density, high-resiliency foam bench seat cushion
- Premium high-density, high-resiliency foam bench seat cushion with memory foam encased in down
- Premium high-density, high-resiliency foam seat cushions with memory foam encased in down
- Loose down-filled back cushions
- Low leg available with black plastic leg High leg available with wood leg in Acorn,
- Espresso and Walnut finish

Please use actual leather, fabric, Crypton^{*}, Sunbrella^{*} and Ultrasuede^{*} swatches when specifying furniture as the colors shown may vary due to the printing process.







80"

WDE-SL2-FS

-80"

-89"-

WDE-SR2-FS

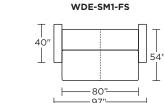
80"

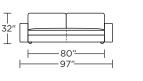
-89"-

40"

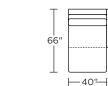
40"

.97





WDE-SM1-FS



59'

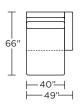
۷	VDE-SCH-RA
66″ 	
	<u>−49"</u>

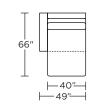


WDE-STC-LA

—49"—

WDE-SCH-LA





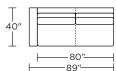
WDE-STC-RA



40'



WDE-SR1-FS



V.06.22.21

Note: Dotted line indicates seam on leather, Ultrasuede® and up the roll fabrics. Seams are eliminated with railroaded fabrics.

Scale: 1/4 inch = 1 foot All dimensions are approximate and subject to change. Specify components from the sitting position.

WADE